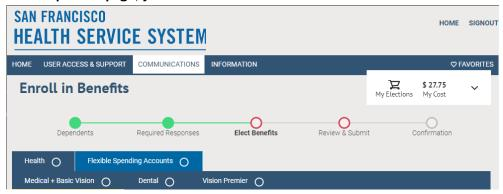


eBenefits Login

You can now elect your health benefits online with eBenefits. See below for a walkthrough!

- 1. Access the SF Employee Gateway at https://sfgov.org/sfc/employee-gateway. SFHSS recommends Safari, Chrome, Firefox or Edge.
- 2. Click the SF Employee Portal icon.
- 3. Type in your <u>DSW number*</u> and Password then click the Agree & Sign In button. (If your DSW begins with a leading zero, do not Include the zero)
- 4. Type in your Multi-Factor Authentication secure code and click Verify.
- 5. On the SF Employee Portal, click on Alerts and then click on Health Benefits Open Enrollment.
 - a. If you do not have a link for Open Enrollment or your link does not initiate an online benefit elections session, please call us at 628.652.4700.
- 6. You are now in the enrollment process. You will be asked to:
 - a. Add or verify your Dependents (if any)
 - b. Confirm your Personal Information
 - c. Elect your Medical and Vision coverage
 - d. Review and Submit elections
 - e. Upload Documents such as marriage or birth certificates
- 7. At the top of the page, you will see:



≒Shopping Cart

Clicking on your shopping cart will show you the health benefits you are electing for the upcoming plan year.

Breadcrumb Navigation

You can jump to different benefit enrollments by clicking on the green orbs.

^{*} DSW Numbers are unique ID numbers assigned to you in our benefits system and are not your SFUSD Employee ID number



Review Dependents

The Review Dependents screen will show you your eligible dependents/beneficiaries.

Need to make a change?

Click the Edit button if you need to change a dependent's information.



Click the Add a New Dependent button if you plan on enrolling a new dependent on your health coverage. You will be asked to enter the dependent's:

- First Name
- Last Name
- Date of Birth
- Gender
- Social Security Number (if applicable)
- Marital Status
- Address and Phone number (if different from your own)

The new dependent will be added to your profile once you click Save.

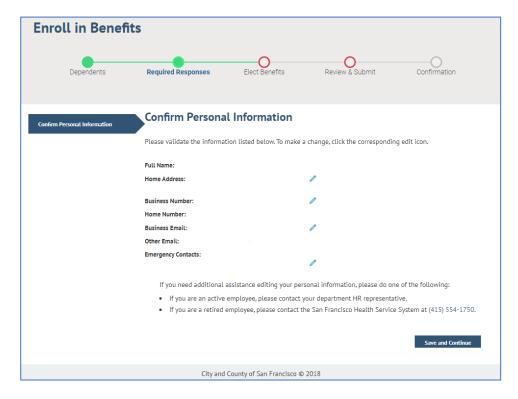


Personal Information

The Confirm Personal Information screen will show you your contact information and emergency contacts.

Want to change your contact info?

Contact the San Francisco Unified School District Benefits Office at 415.241.6101.



It is important that your contact information is up to date as your confirmation statement and other benefit information will be mailed to that address.



Medical & Vision Enrollment

Prior to electing new health benefits, you will be shown your current year's benefit elections.

No changes?

If you do not need to change any health plans or a dependent's enrollment, click the Yes button then the Save and Continue button to submit your elections.

Want to elect a new plan?

If you need to make a change, click the No button, then the Save and Continue button to make your benefit changes. Keep reading below if you need to make a change.

Medical and Vision elections

You will be asked to elect or waive your Medical plan first then your Vision* choice will follow.

Click the Benefits Guide button at the top to download a PDF copy of your benefits guide.

If you want medical coverage, click the checkbox next to person's name who you want to enroll, then scroll down the page to elect your medical plan.

Click the Elect this Plan button to enroll in that medical plan. Each plan has a small text description, link to a detailed description on SFHSS.org and a link to find providers near you.

Want to waive your coverage?

If you do not want medical coverage, click the checkbox next to Waive this coverage.

Don't forget to save!

Click the Save and Continue button at the bottom of the page to move onto the next section.

*Vision Premier is only available to your dependents enrolled in an SFHSS medical plan. If you elect to enroll in Vision Premier, all family members enrolled in medical must be enrolled by checking the Enroll box next to each name.



Election Review and Submission

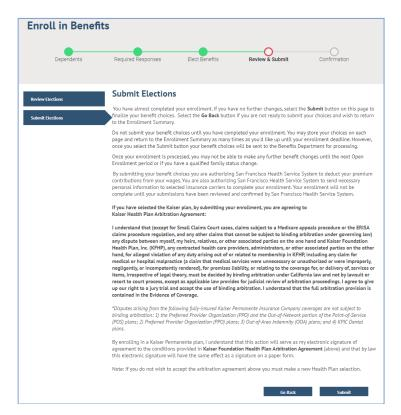
Review your choices!

After entering your elections on the previous screens, you can review your choices on Review Your Elections with cost summary.

If you accidently enrolled in the wrong plan, click the Pencil icon next to that plan to make a change.

If your elections are correct, scroll to the bottom of the page and click the Continue button.





Time to Submit!

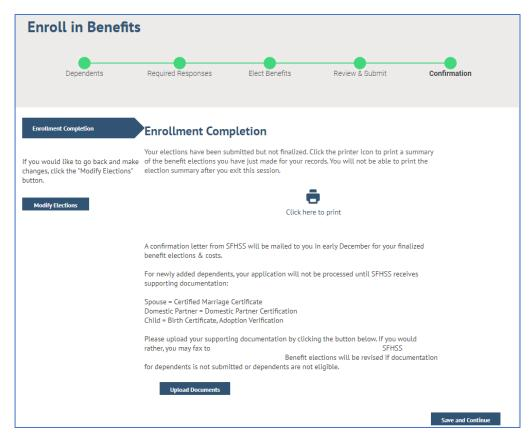
Please read the legal disclaimer, then click the Submit button at the bottom to submit your elections.



Confirmation Statements

eBenefits gives you the opportunity to print a confirmation statement of your submitted elections.

Click the Printer icon to print a copy for your records.



SFHSS will mail you a finalized confirmation statement in early December of your entered elections. If the finalized confirmation statement does not match your printed submission, please contact SFHSS Member Services at 628.652.4700, provide us with a copy of your submission and we will make the appropriate changes* to your health coverage.

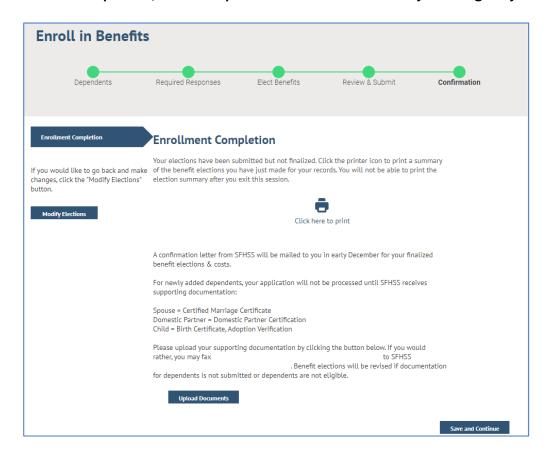
^{*}Benefit elections will be revised if documentation for dependents is not submitted or if dependents are ineligible.



Document Upload

Did you add new dependents?

If you added a new dependent, click the Upload Documents button to verify their eligibility.



Document Upload Steps

Click the Add Attachment button to choose a photo or document from your library.

Click Upload when you make your choice.

Click the text field to label your upload, then click Save.

Click the X in upper-right corner of your screen to close document upload, then click Save and Continue.



Additional SFUSD Benefits

Employees of the San Francisco Unified School District have the opportunity to apply for additional benefits, such as Flexible Spending Accounts through HealthEquity (FSA) (877) 924-3967 at healthequity.com, by visiting sfusd.edu.

Please call the SFUSD Benefits Office at 415.241.6101 for a list of additional voluntary supplemental benefits programs.